The Annual Quality Assurance Report (AQAR) of the IQAC



D	-	-	;	A		
	a	TU		A		

AQAR for the year (for example 2013-14)

2017-18

Sec.

1. Details of the Institution

1.1 Name of the Institution

Dr. Babasaheb Ambedkar Mahavidyalaya

1.2 Address Line 1

Bar. Tatyasaheb Mane Vidyanagar

Address Line 2

Peth-Vadgaon, Tal. Hatkanangale

Dist. Kolhapur

Maharashtra

City/Town

State

Pin Code

416112

Institution e-mail address

bacpvd@yahoo.co.in

02302471086

Contact Nos.

Name of the Head of the Institution:

I/c. Prin. Dr. Ramesh M. Mirajkar

Tel. No. with STD Code:

02302471086

Mobile:

+9823561930

							(Internet of the second s	Estd.	navidya
Nam	e of the I	QAC Co-ord	linator:	Prof.	Jayant C. Ghata	ge	BAB	19/9	
3					+91982330362	26		A Node	
IQA	C e-mail	address:			baciqac@gma	il.com			
	NAAC Ex (For Exa This EC 1	eack ID (For accutive Co mple EC/32/ no. is availant astitution's A	mmittee N /A&A/143 d ble in the r	o. & Date dated 3-5-, ight corne	EC(SC), 2004. r- bottom	MHCOGN 1115 /06/RAR/ 027 d		15	
1.5	Website a	ddress:			WWW.ambed	karcollege.co.in	1		
	W	eb-link of th For ex. ht		1	vw.ambedkarcolle college.edu.in//	-			
1.6	Accredita	tion Details							
	Sl. No.	Cycle	Grade	CGPA	Year of Accreditatio n	Validity Period			
	1	1 st Cycle	В	2.71	2004	5 YEARS			

1.7 Date of Establishment of IQAC : DD/MM/YYYY

В

2nd Cycle

3rd Cycle

4th Cycle

2

3

4

01/02/20**07**

5 YEARS

1.8 Details of the previous year's AQAR submitted to NAAC after the latest Assessment and Accreditation by NAAC ((for example AQAR 2010-11submitted to NAAC on 12-10-2011)

2015

i. AQAR	28-09-2012	2011-2012
ii. AQAR	24-10-2013	2012-2013
iii. AQAR	27-09-2014	2013-2014
iv. AQAR	30-10-2015	2014-2015
v. AQAR	26-10-2016	2015-2016

2.01

vi . AQAR	14-10-2017		2016-2017
-----------	------------	--	-----------



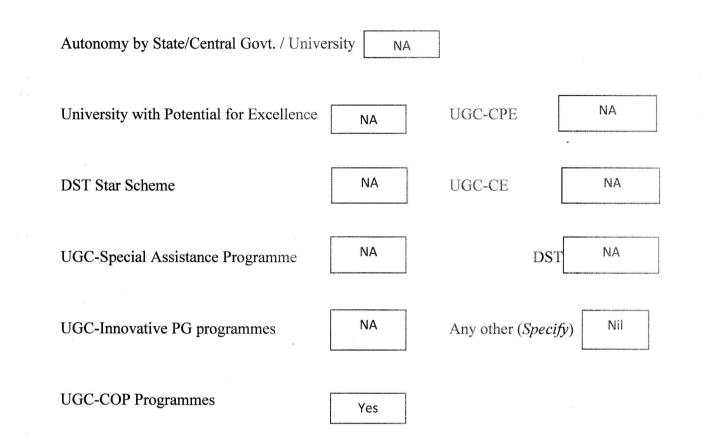
1.9 Institutional Status	
University	State V Central Deemed Private
Affiliated College	Yes \sqrt{No}
Constituent College	Yes No J
Autonomous college of UGC	Yes No J
Regulatory Agency approved	Institution Yes No 🗸
(eg. AICTE, BCI, MCI, PCI,	NCI)
Type of Institution Co-educ	ation J Men Women
Urban	Rural 🗸 Tribal
Financial Status Grant	-in-aid \checkmark UGC 2(f) \checkmark UGC 12B \checkmark
Grant-in	h-aid + Self Financing $$ Totally Self-financing $$
1.10 Type of Faculty/Programm	ne
Arts 🗸 Sci	ence Commerce √ Law
PEI (Phys Edu) TEI	(Edu) Engineering Health Science
Management	
Others (Specify)	BCA
1.11 Name of the Affiliating U	niversity (for the Colleges) Shivaji University, Kolhapur (M.S.)

3

1.12 Special status conferred by Central/ State Government-- UGC/CSIR/DST/DBT/ICMN etc

nedka


Estd. 1979

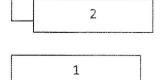


2. IQAC Composition and Activities

2.1 No. of Teachers	5
2.2 No. of Administrative/Technical staff	1
2.3 No. of students	2
2.4 No. of Management representatives	1
2.5 No. of Alumni: 02	

- 2. 6 No. of any other stakeholder and community representatives
- 2.7 No. of Employers/ Industrialists
- 2.8 No. of other External Experts





				So Inbodkar Maria
2.9 T	otal No. of me	embers	14	1979 as
2.10	No. of IQAC r	neetings held	03	
2.11	No. of meeting	gs with various stakeholde	rs: 00 Faculty	08
	Non-Teac	hing Staff 01	Alumni 01 Others	(Parents) 00
2.12	Has IQAC rec	eived any funding from U	GC during the year? Yes	No 🗸
	If yes, m	ention the amount		
2.13	Seminars and	Conferences (only quality	related);	
	(i) No. of Sem	ninars/Conferences/ Work	shops/Symposia organized	by the IQAC Level
τ	Total Nos	. 0 International	National Sta	te Institution
	(ii) Themes		Nil	
2.14	Significant Ac	tivities and contributions	made by IQAC	
	Given guidel	lines for strengthen the activ	vities of Remedial Coaching.	
2.15	Plan of Action	by IQAC/Outcome		
		ction chalked out by the IC and the outcome achieved	AC in the beginning of the by the end of the year *	year towards quality
۰.	Р	lan of Action	Achievement	s

1. To prepare AQAR	1. AQAR is prepared and sent
2. To motivate faculty to write	2. Faculty has written and

and publish Research papers	published Research papers
\checkmark Attach the Academic Calendar d	of the year as Annexure.
ether the AQAR was placed in statute	ory body Yes J No
Management V Synd	dicate Any other body

ar Ma

Approved by Hon'ble Chairman, Jayprakash Education Society, Peth Vadgaon Dist. Kolhapur, to send AQAR 2017-18 to NAAC Bangalore.

Part – B

Criterion – I

<u>1. Curricular Aspects</u>

1.1 Details about Academic Programmes

Level of the Programme	Number of existing Programmes	Number of programmes added during the year	Number of self-financing programmes	Number of value added / Career Oriented programmes
---------------------------	-------------------------------------	---	---	---

				Thursduar W	19 19
PhD	-	0	0	0	m vast
PG	-	0	0	0	
UG	3	0	2	0	
PG Diploma	-	0	0	0	
Advanced Diploma	1	0	0	0	
Diploma	1	0	1	0.	
Certificate	1	0	1	0	
Others	-	0	0	0	
Total	06	0	04	00	

as Mahai

Interdisciplinary	-	-	-	-
Innovative	-	-		-

1.2 (i) Flexibility of the Curriculum: CBCS/Core/Elective option / Open options (ii) Pattern of programmes:

Pattern	Number of programmes
Semester	06
Trimester	00
Annual	00

1.3 Feedback from stakeholders*	Alumni 🧃	Parents c	Employers	$_{-}$ Students $$	
(On all aspects)]		
Mode of feedback : PEI)	Online	Manual	Co-operat	ing schools (for	

*Please provide an analysis of the feedback in the Annexure

1.4 Whether there is any revision/update of regulation or syllabi, if yes, mention their salient aspects.



32

No, after three years syllabi is revised by University

1.5 Any new Department/Centre introduced during the year. If yes, give details.

Nil

Criterion – II

2. Teaching, Learning and Evaluation

2.1 Total No. of permanent faculty

Total	Asst. Professors	Associate Professors	Professors	Others
10	05	02	Nil	3

2.2 No. of permanent faculty with Ph.D.

01

2.3 No. of Faculty	Asst	•	Asso	ociate	Prot	fessors	Oth	ers	Tota	1
Positions Recruited (R)	Profe	essors	Prof	essors						
and Vacant (V) during the	R	V	R	V	R	V	R	V	R	V
year	00	11		-	-		~		00	11

2.4 No. of Guest and Visiting faculty and Temporary faculty

2.5 Faculty participation in conferences and symposia:

No. of Faculty	International level	National level	State level
Attended	02	00	00
Presented	02	18	03
Resource Persons	00	00	00

2.6 Innovative processes adopted by the institution in Teaching and Learning:

Use of ICT, Study tours, Group Interaction, Projects and Seminars.

- 2.7 Total No. of actual teaching days during this academic year
- 2.8 Examination/ Evaluation Reforms initiated by the Institution (for example: Open Book Examination, Bar Coding, Double Valuation, Photocopy, Online Multiple Choice Questions)
- 2.9 No. of faculty members involved in curriculum 00 -restructuring/revision/syllabus development as member of Board of Study/Faculty/Curriculum Development workshop

182

- 2.10 Average percentage of attendance of students
- 2.11 Course/Programme wise distribution of pass percentage: Data is not available.

Title of the Programme	Total no. of students		E	Division		
Tiogramme	appeared	Distinction %	I %	II %	III %	Pass %
BA-III	Not available	-		1	-	-
BCOM-III	Not available	-	-	50	-	-
BCA-III	37	07	05	04		43%

2.12 How does IQAC Contribute/Monitor/Evaluate the Teaching & Learning processes:

IQAC monitors teaching and learning process. The meetings are held on various issues. The decisions are taken in the meetings are implemented.

2.13 Initiatives undertaken towards faculty development

Faculty / Staff Development Programmes	Number of faculty benefitted
Refresher courses	01
UGC – Faculty Improvement Programme	Nil
HRD programmes	Nil



85 %



Orientation programmes	01
Faculty exchange programme	Nil
Staff training conducted by the university	Nil
Staff training conducted by other institutions	Nil
Summer / Winter schools, Workshops, etc.	00
Others	02

2.14 Details of Administrative and Technical staff

Category	Number of Permanent Employees	Number of Vacant Positions	Number of permanent positions filled during the Year	Number of positions filled temporarily
Administrative Staff	14	08	10×	01
Technical Staff	-	-		-

Criterion – III

3. Research, Consultancy and Extension

3.1 Initiatives of the IQAC in Sensitizing/Promoting Research Climate in the institution

Research Committee motivates the faculty to write and publish research papers in refereed journals.

3.2 Details regarding major projects: Nil

	Completed	Ongoing	Sanctioned	Submitted
Number	-			
Outlay in Rs. Lakhs	-	-	-	-

3.3 Details regarding minor projects: Nil

	Completed	Ongoing	Sanctioned	Submitted
Number	-	-	30	- 1. ² .
Outlay in Rs. Lakhs	-	-		-

3.4 Details on research publications

				1979
	International	National	Others of the	oth Vebre
Peer Review Journals	03	01	9. 	
Non-Peer Review Journals	-	-		
e-Journals	-	-	-	
Conference proceedings	-	02		

Akar A

3.5 Details on Impact factor of publications:

Range	Nil	Average	Nil	h-index	Nil	Nos. in SCOPUS	Nil	
-------	-----	---------	-----	---------	-----	----------------	-----	--

3.6 Research funds sanctioned and received from various funding agencies, industry and other organisations: Nil

Nature of the Project	Duration Year	Name of the funding Agency	Total grant sanctioned	Received
Major projects				
Minor Projects				
Interdisciplinary Projects				
Industry sponsored				
Projects sponsored by the				
University/ College				
Students research				
projects				
(other than compulsory				
by the University)				
Any other(Seminar)	2017-18	ICHR	50,000	50,000
Total				

3.7 No. of books publish	ned 1) With ISBN No.	00	Chapters in Edi	ted Books 01
	ii) Without ISBN N	No. 01		
3.8 No. of University De	epartments receiving fur	nds from Ni	• your	
	UGC-SAP	C.	AS	DST-FIST
	DPE	D	DBT Scheme/func	ls
3.9 For colleges	Autonomy Nil	CPE Nil	DBT Star	r Scheme _{Nil}

11

INSPIRE Nil	CE Nil	Any Other (specify) Nil
3.10 Revenue generated through consultancy	Nil	

akar A

3.11 No. of conferences University College National Level International State organized by the Number 00 ----Institution : Nil Sponsoring . . ---agencies

3.12 No. of faculty served as experts,	chairpersons or res	source perso	ns: NIL	
 3.13 No. of collaborations Nil Any othe 3.14 No. of linkages created during the second during the second	Internati nis year Ni		National	-
3.15 Total budget for research for cur	rrent year in lakhs :	Nil		
From Funding agency _	From Manage	ement of Un	iversity/College	-
Total _				
3.16 No. of patents received this	Type of Patent		Number	
	National	Applied	Nil	

year

Type of Patent		Number	
National	Applied	Nil	
	Granted	Nil	
1	Applied	Nil	
International	Granted	Nil	
	Applied	Nil	a - 1
Commercialised	Granted	Nil	4

3.17 No. of research awards/ recognitions received by faculty and research fellows Of the institute in the year:

Total	International	National	State	University	Dist	College
-	-	-	-	00	-	-

	Estd.
	1979
3.18 No. of faculty from the Institution who are Ph. D. Guides them Nil	and students registered under
3.19 No. of Ph.D. awarded by faculty from the Institution	00
3.20 No. of Research scholars receiving the Fellowships (Newl	ly enrolled + existing ones)
JRF Nil SRF Nil Project Fellows	Nil Any other Nil
3.21 No. of students Participated in NSS events:	
University level	1 06 State level 00
National level	Nil International level Nil
3.22 No. of students participated in NCC events:	
University level	00 State level 02
National level	03 International level Nil
3.23 No. of Awards won in NSS:	Landard Reconstruction
University level	Nil State level Nil
National level	Nil International level Nil
3.24 No. of Awards won in NCC:	
University level	Nil State level Nil
National level	Nil International level Nil
3.25 No. of Extension activities organized	
University forum - College forum -	
NCC 02 NSS 03	Any other -
3.26 Major Activities during the year in the sphere of extension	activities and Institutional
Social Responsibility	

mbedkar Ma



- Organs donation Programme
- Blood donation Camp
- Tree plantation

Criterion – IV

4. Infrastructure and Learning Resources

4.1 Details of increase in infrastructure facilities:

Facilities	Existing	Newly created	Source of Fund	Total
Campus area	20 Acres	-	-	20
Class rooms	31	01	Institution	32
Laboratories	02	_	Institution	02
Seminar Halls	-1		UGC fund	- 1
No. of important equipments purchased $(\geq 1-0 \text{ lakh})$ during the current year.	0.62		UGC Fund	0.62
Value of the equipment purchased during the year (Rs. in Lakhs)	Nil	196	-	-
Others	2.06		Institution	2.06

4.2 Computerization of administration and library

Administration work, accounts and admission process have been computerized. Library is partially computerised.

4.3 Library services:

	Existing		Newly added		Total	
	No.	Value	No.	Value	No.	Value
Text Books	19689	N.A.	198	16625/-	19887	N.A.
Reference Books	7011	N.A.	Nil	Nil	7011	N.A.
e-Books	N-list	5725/-	N-List	5750/-		11475

						E	1010
Journals	17	Nil	Nil	Nil	17	N.A +A	th Vad
e-Journals	N. List	5725	N. List	5750	N.A.	11475	
Digital Database	N. List	5725	-	N. List	N. A.	11475	
CD & Video	63	N. A.	Nil	Nil	63	N. A.	
Others (specify)	604	N. A.	Nil	Nil	604	N. A.	

edkar

* N.A.- Not available

4.4 Technology up gradation (overall)

	Total Computer s	Compute r Labs	Internet	Browsin g Centres	Compute r Centres	Offic e	Depart ments	Othe rs
Existin	52	01	Yes	No	01	1	8	-
g								
Added	Nil	Nil	Yes	No	-	F 3	-	-
Total	52	01	-	-	01		-	-

4.5 Computer, Internet access, training to teachers and students and any other programme for technology up gradation (Networking, e-Governance etc.)

 NRC is kept open for staff and students

 4.6 Amount spent on maintenance in lakhs : (approximately)

 i) ICT
 0.72

 ii) Campus Infrastructure and facilities
 1.13

 iii) Equipments
 0.62

 iv) Others
 0.76

Total: 3.24

Criterion – V



5. Student Support and Progression

5.1 Contribution of IQAC in enhancing awareness about Student Support Services

IQAC motivates faculty to organize activities, which are helpful to the students, such as remedial coaching, Statistics quiz etc.

5.2 Efforts made by the institution for tracking the progression

- 1. University results are scrutinized
- 2. Faculty performance scrutinized
- 3. Staff meetings.

5.3 (a) Total Number of students

UG	PG	Ph. D.	Others
1161	-	-	-

(b) No. of students outside the state

(c) No. of international students

[
Nil	

Nil

No	%	
686	59.08	Men

No	%	
475	40.91	Women

		L	ast Yea	r				Τ	his Yea	ar	
General	SC	ST	OBC	Physically Challenged	Total	General	SC	ST	OBC	Physically Challenge d	Total
724	241	03	155	02	1125	607	244	03	307	00	1161

Demand ratio: Nil Dropout: 00%

5.4 Details of student support mechanism for coaching for competitive examinations (If any)

Guest lectures are organised by Institution

No. of students beneficiaries


		THE FE
5.5 No. of stude	ents qualified in these examinations	3 24
NET	NI SET/SLET NI GATE NI CAT NI	agy + exercitor
IAS/IPS etc	Nil State PSC Nil UPSC Nil Others 04	

Babasah

00

00

5.6 Details of student counselling and career guidance



5.7 Details of campus placement- Nil

	On campus		Off Campus
Number of Organizations Visited	Number of Students Participated	Number of Students Placed	Number of Students Placed

5.8 Details of gender sensitization programmes

Nil

5.9 Students Activities

5.9.1 No. of students participated in Sports, Games and other events: 39

State/ University level International level 00 National level 00 00

No. of students participated in cultural events

 State/ University level
 00
 National level
 00
 International level

5.9.2 No. of medals /awards won by students in Sports, Games and other events

Sports : State/ University level : NilNational level: NilInternational level:Nil

17

00

00

Cultural: State/ University level

National level

International level to

5.10 Scholarships and Financial Support

	Number of students	Amount
Financial support from institution (S.A.)	Nil	
Financial support from government	238	511595/-
Financial support from other sources	Nil	Nil
Number of students who received International/ National recognitions	Nil	Nil

5.11 Student organised / initiatives

Fairs	: State/ University level	00	National level	00	International level	0
Exhibition	n: State/ University level	00	National level	00	International level	0

11

5.12 No. of social initiatives undertaken by the students

5.13 Major grievances of students (if any) redressed: Nil

Criterion – VI

6. Governance, Leadership and Management

6.1 State the Vision and Mission of the institution

Vision:- "To provide the quality education to all, especially to the slum, rural and socioeconomically deprived students to make them self reliant and responsible citizens of the nation."

Mission: 1. To provide facilities for education: Secondary, college level, Technical, Physical and the like. 2. To provide facilities for education of the poor.

6.2 Does the Institution has a management Information System

,	Yes.	

6.3 Quality improvement strategies adopted by the institution for each of the following:



6.3.1 Curriculum Development

There is little scope in it, as the curriculum is framed by the University. However the suggestions in regard to curriculum are given by faculty to the University. Some of our faculty are involved in the process of framing curriculum.

6.3.2 Teaching and Learning

Innovative methods -internal evaluation, study tours, Statistics quiz, project works, seminars etc.

6.3.3 Examination and Evaluation

We conduct University semester examinations. Evaluation is done by faculty as per the University rule. Home assignments and projects are

6.3.4 Research and Development

Faculty is motivated to undertake research work, such as publication of Books and Research papers.

6.3.5 Library, ICT and physical infrastructure / instrumentation

Library fulfils the needs of readers and researchers.

ICT facility is kept available. Physical infrastructure is fully utilized.

6.3.6 Human Resource Management

College timing is set

Muster-biometric-machine

Record of leaves

Grant leave to participate in workshop/conferences etc.

6.3.7 Faculty and Staff recruitment

Yes, as per the rules of Shivaji University, Kolhapur and State Government.

6.3.8 Industry Interaction / Collaboration *

Educational visit are arranged by Sociology, B. C. A. and Commerce departments.

6.3.9 Admission of Students

- 'First come first serve bases'
- as per the norms of Shivaji University.



6.4 Welfare schemes for

Teaching	Nil
Non	Nil
teaching	
Students	Yes, Student Aid Fund, Student LIC, concession in fees for economically
	backward students

6.5 Total corpus fund generate (S.A. fund , building fund)

Rs: 74,260

6.6 Whether annual financial audit has been done Yes \sqrt{No}

6.7 Whether Academic and Administrative Audit (AAA) has been done?

Audit Type	External		Internal		
	Yes/No	Agency	Yes/No	Authority	
Academic	Yes	Shivaji University	Yes	College	
Administrative	Yes	Government of Maharashtra	Yes	College	

External administrative audit is conducted by state government through Joint Director Divisional office Kolhapur and the internal audit by the Office Superintendent.

6.8 Does the University/ Autonomous College declare results within 30 days?

For UG Programmes	Yes	No	N.A.	
For PG Programmes	Yes	No	N.A.	
e made by the University/ A	utonomous C	ollege	for Exami	na

6.9 What efforts are made by the University/ Autonomous College for Examination Reforms?

Nil

6.10 What efforts are made by the University to promote autonomy in the affiliated/constituent colleges?

Nil



6.11 Activities and support from the Alumni Association : NIL

6.12 Activities and support from the Parent - Teacher Association

Nil

6.13 Development programmes for support staff

Nil

6.14 Initiatives taken by the institution to make the campus eco-friendly

Tree plantation, College garden development, Use of LED Bulbs

Criterion – VII

7. Innovations and Best Practices

7.1 Innovations introduced during this academic year which have created a positive impact on the functioning of the institution. Give details.

- 1. Tree plantation
- 2. Awareness Rally
- 3. Celebration of subject Day Marathi and Library Day

7.2 Provide the formation decided upon at the

beginning of the year

1.	Workshop organization	under	lead	college scheme

- 2. Celebration of Geography and Marathi Day
- 3. Tree plantation
- 4. Blood donation

7.3 Give two Best Practices of the institution (please see the format in the NAAC Self-study Manuals)

Given two best practices in annexure no. 3

*Provide the details in annexure (annexure need to be numbered as i, ii,iii)

7.4 Contribution to environmental awareness / protection

1.Environment awareness Rally.
 2. Tree Plantation
 3. Environment and Population day
 4. Cleanliness awareness Rally

	×		5		3.	
						Estal. 1979
Sr. N	o. Name o	f Teacher	Subject	Ratin	g Remark	
5					\checkmark	
/hether en	vironmental au	dit was conducte	d? Yes	No		
.6 Any oth .nalysis)	ner relevant info	ormation the insti	tution wishes t	o add. (for exa	ample SWOT	
	Nil					
.8. Plans o	of institution fo	r next year				
To sta	rt short term co					
Name: Pr	of. Jayant C. G	hatage	Name	: I/c. Prin. Dr.	Ramesh M. M	firajkar
	sd/			S	:d/-	
Signature	of the Coordina	utor, IQAC	***S	Signature of th	e Chairperson	, IQAC
	Annovuro N	o. 1: Students	Foodback o	n Toochers		



1	Mr. J. C. Ghatage	Sociology	1.68	Very good
2	Mr. R. M. Mirajkar	Statistics	1.79	Very good
3	Mr. D. S. Kashrsigar	HSRM & Logic	1.7	Very Good
4	Dr. S. V. Padmakar	Marathi	1.8	Very Good
5	Miss. S. S. Amrutsagar	Commerce	1.39	Very Good
6	Mr. S. S. Wadave	Political Science	1.70	Very Good
7	Mr. S. B. Kambale	Geography	1.69	Very Good
8	Dr.B.S. Kambale	English	1.72	Very Good
9	Mr. Kuldip R. R,	English	1.70	Very good
10	Mr. Bhaskar R. N.	English	1.65	Very Good
11	Mr. Hargane S. S.	English	1.70	Very Good
12	Mr. Yamgar V. N.	English	1.69	Very Good
13	Miss Ambawadkar R. J.	English	1.71	Excellent
14	Miss Gandhi P. P.	English	2.15	Very Good
15	Miss. Yadav R. B.	English	1.69	Very Good
16	Mr. Jadhav. S. K.	English	2.22	Very Good
17	Dr. Mane R. P.	History	1.68	Very Good
18	Dr. S. B.Bhosale	History	1.75	Very Good
19	Mr. Nadaf H. D.	History	1.69	Very Good
20	Mrs. More S. G.	History	1.75	Very Good
21	Mr. Khabade N. D.	History	1.80	Very Good
22	Mr. Kanade K. C.	Sociology	1.73	Very Good
23	Mrs. Dongare S. S.	Sociology	1.72	Very good
24	Mr. Chavan S. D.	Sociology	1.70	Very good
25	Mr. Shigavakar C. B	Commerce	1.70.	Very good
26	Mrs. Kumbhar T. S.	Commerce	1.71	Very good
27	Mr. Sutar S. S.	Commerce	1.73	Very good
28	Mrs. Patil S. B.	Commerce	1.71	Very good
29	Mr. Dehamuk P. P.	Economics	1.72	Very good
30	Mr. Attar. A. D.	Economics	1.71	Very good
31	Mrs Minchakar H. A.	Economics	1.70	Very good
32	Mrs. Bhangay S. P,	Economics	1.72	Very good
L		l		- L



33	Mr. Kambale U. J.	Economics	1.70	Vory good
	Ivii. Kailluale U. J.	Economics	1.70	Very good
34	Mr. Powar A. D.	Economics	1.74	Very good
35	Mrs. Kudale A. V.	Economics	1.70	Very good
36	Mr. Kudale A. V.	Economics	1.71	Very good
37	Mr. Kamble K. A.	Economics	1.72	Very good
38	Mr. Karade P. S.	Political Science	1.70	Very good
39	Mrs. Whatkar A. M.	Physical Director	1.72	Very good
40	Miss. Bhosale M. A.	B. Law	1.70	Very good
41	Mr. Shadshal R. K.	Environment Science	1.71	Very good
42	Mr. R. S. Shinde	Programming	1.71	Very Good
43	Miss. A.P. Janwade	B C A	1.70	Very Good
44	Miss. M.S. Nawale	B C A	1.70	Very Good
45	Miss.J.B.Bhosale	B.C.A	1.70	Very Good

Annexure No. 2: Academic Calendar (2017-18)

Sr. No.	Month	Name of Activity
---------	-------	------------------

1	June 2017	1. Staff meeting for Action plan of the year.
		2. Preparation of time table
		3. Formation of committees
		4. IQAC meeting
		5. H.O.D.'s meeting
		6. N.S.S./ Sport /N.C.C. /Cultural meeting
2	July 2017	1. Tree plantation
		2. Any other activities
3	Aug. 2017	1. Formation of Student's Council
		2. Celebration of Independence Day
4	Sept. 2017	1. Celebration of N.S.S. Day
		2. Organization of guest lectures on the behalf
		of various committees
5	Oct. 2017	1. Celebration of Gandhi Jayanti
		2. IQAC meeting
		3. First term end staff meeting
6	Nov. 2017	1. Staff meeting
		2. University Exam. CAP Work
7	Dec.2017	1. Mahanirvan Din of Dr. Babasaheb Ambedkar
		2. Organization of guest lectures on the behalf
		of various committees
		3. Sports activities
		4. H.O.D.'s meeting
8	Jan. 2018	1. Cultural activities
		2. Sports exam.
		3. Celebration of Republic Day
		4. Educational/Industrial visit
9	Feb. 2018	1. Statistics Quiz
		2. Departmental activities
		3. Sport meeting
		4. N.C.C. meeting
	1	
		5. Cultural meeting

Akar Ma

		2. University Exam.
11	Apr. 2018	1. University Exam.
		2. Celebration of Dr. Babasaheb Ambedkar Jayanti
		3. IQAC meeting
		4. Second term end staff meeting
		5. University Exam. CAP Work
12	May 2018	1. University Exams.
		2. University Exam. CAP Work
		3. Library Stock Taking
		4. Infrastructure development

nbedk

Annexure No. 3: Best Practices

Best Practice-I

- 1) Title :- Creating awareness about Water Pollution
- 2) Goals :- i) To create awareness about water pollution in students and people.

ii) To study actual position of water pollution in the "Laxm

mbedi

iii) To collect the Ganesh idols, garbage and destroy.

- 3) **Context:-** The students of Geography Department had organized Programme of Ganesh Idols donation on 31/09/2017 at 'Laxmi lake' situated in Peth Vadgaon,Dist. Kolhapur. In this programme 128 idols and garbage was calleated and idols were donated to mason and garbage was destroyed. In this programme Principal Dr. Mirajkar R.M. delivered lecture on water pollution.
- 4) Practice:- In this programme 11 students were participated and along with people from nearby area. Our students collected the idols and garbage from people, the idols was distributed among the ceramists.
- 5) Evidence:- The actual field work was carried out by our students. The importance of this programme was highlighted by local newspapers very next day.

6) Problems encountered during the programme.

All students appealed people to donate Ganesh Idols but due to the traditional influence of religion few people refused to donate their idols. But after giving people information them some of the people donated the idols. We are hopeful that in the next year the number of people will be increased and we will get satisfactory success.

Best Practice-II

- 1) Title: Geographical Survey of Shri kshetra Jotiba- Wadi Ratanagiri, Dist. Kolhapur.
- 2) Goals: 1) To create interest among students to use subject knowledge in real life situations.

- 3) Context: The students of final year Geography Department were actively participated in this best practice. Dr. S. B. Kamble, Head of Geography Department has organized this best practice for the students giving valuable guidelines, in order to complete this survey very successfully.
- 4) Practice: Entire Students of the department went to Shri Kshetra Jotiba wadi Ratanagiri to study air, sound & water pollution along with environment decay. Besides, employment increment had also been studied.
- 5) Inference: Actual survey reveals that the undue influence of pollution, decay of environment was came across. It helps to give guidelines to concerning authority & government to solve these problems as early as possible because the impact of such things will become dangerous in future. It was also observe that some people have started their own small business & achieving satisfaction income.
- 6) Evidence: The actual survey report gives factual information regarding pollution & employment. The students submitted their survey in the form of report which is kept in department of Geography.

7) Problems encounter of resources required

The concerning authority has suggested various remedies to control pollution but still problem is unsolved. It needs to give proper guidelines to the people in order to solve this problem. Though the employments are created, it should have a proper system to get satisfactory success.

Dr. Babasaheb Ambedkar Mahavidyalaya Peth Vadgaon, Dist. Kolhapur. Maharashtra



Principal, Dr. Babasheb Ambedkar College, Peth Vadgaen, Dist. Kolhapur Pin 416 112 Maharashtra

ANT ..